

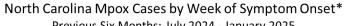
2022-2025 Mpox Surveillance Data

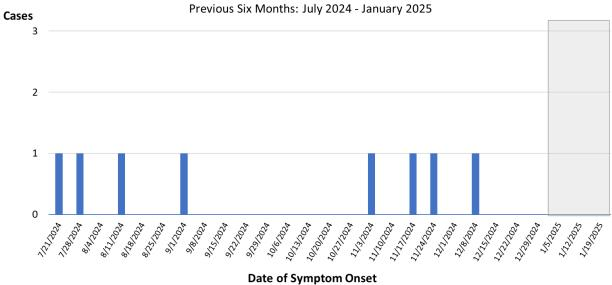
Includes data available as of **January 23, 2025, at 10:00 am**. All data are provisional and subject to change as new information is received.

North Carolina Mpox Case Demographic Data	Number of Cases in the last 6 months (%)	Total Number of Cases (%)
Total	8	794
Sex/Gender		
Male	8 (100)	760 (96)
Female	0	30 (4)
Other than sex assigned at birth	0	4 (1)
Age		
0-17	0	3 (<1)
18-29	2 (25)	272 (34)
30-49	5 (63)	454 (57)
50+	1 (13)	65 (8)
Race		
American Indian/Alaskan Native	0	3 (<1)
Asian	0	5 (1)
Black or African American	3 (38)	526 (66)
Native Hawaiian or Pacific Islander	0	0
White	5 (63)	202 (25)
Multi-racial	0	29 (4)
Other	0	27 (3)
Unknown	0	2 (<1)
Ethnicity		
Hispanic	0	100 (13)
Non-Hispanic	8 (100)	667 (84)
Unknown	0	27 (3)
Coinfection		
Known to be living with HIV	3 (38)	416 (52)

Note: Percentages may not total 100 due to rounding

NC DEPARTMENT OF HEALTH AND HUMAN SERVICES





*Data from the area shaded gray may be incomplete. Data will be updated as additional information becomes available.

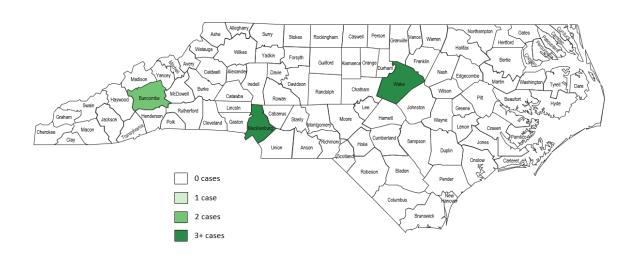


Figure 1: Mpox Cases by County, Previous Six Months: July 2024 – January 2025